

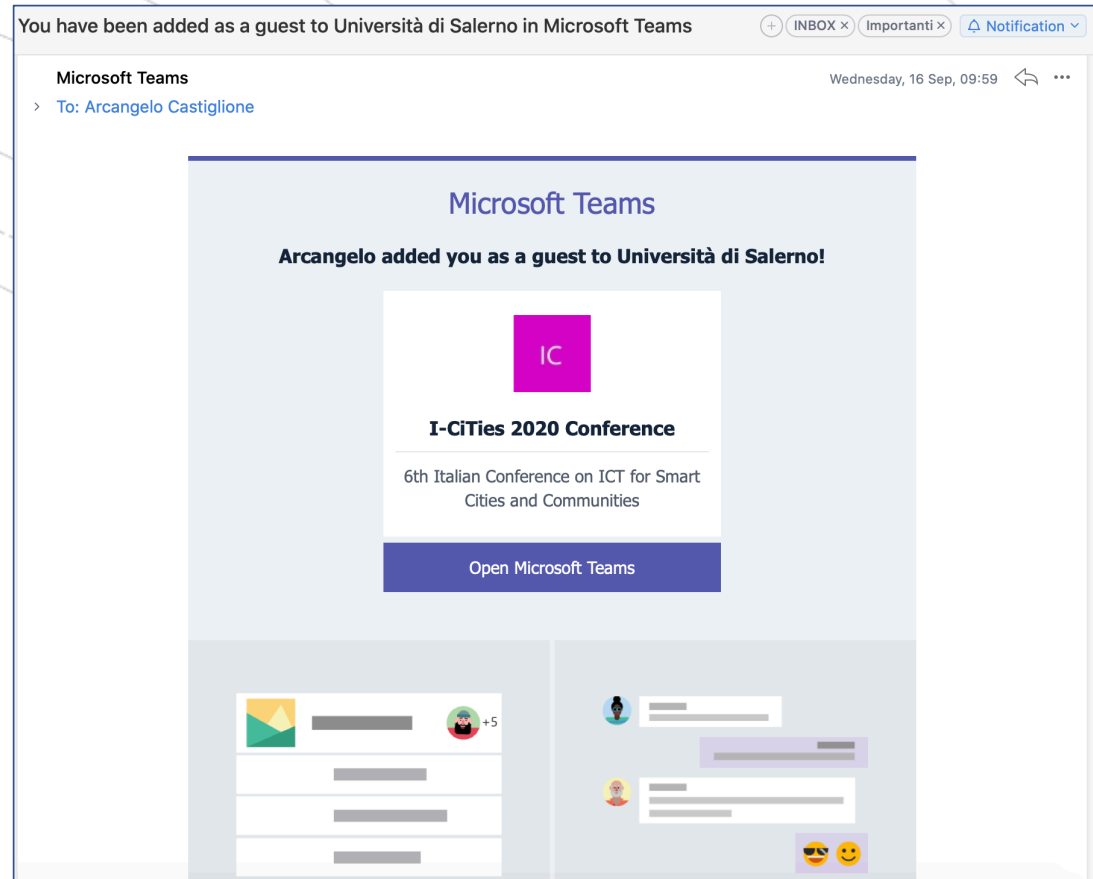
# I-CiTies 2020

I-CiTies 2020

**Guest Access User Guide**

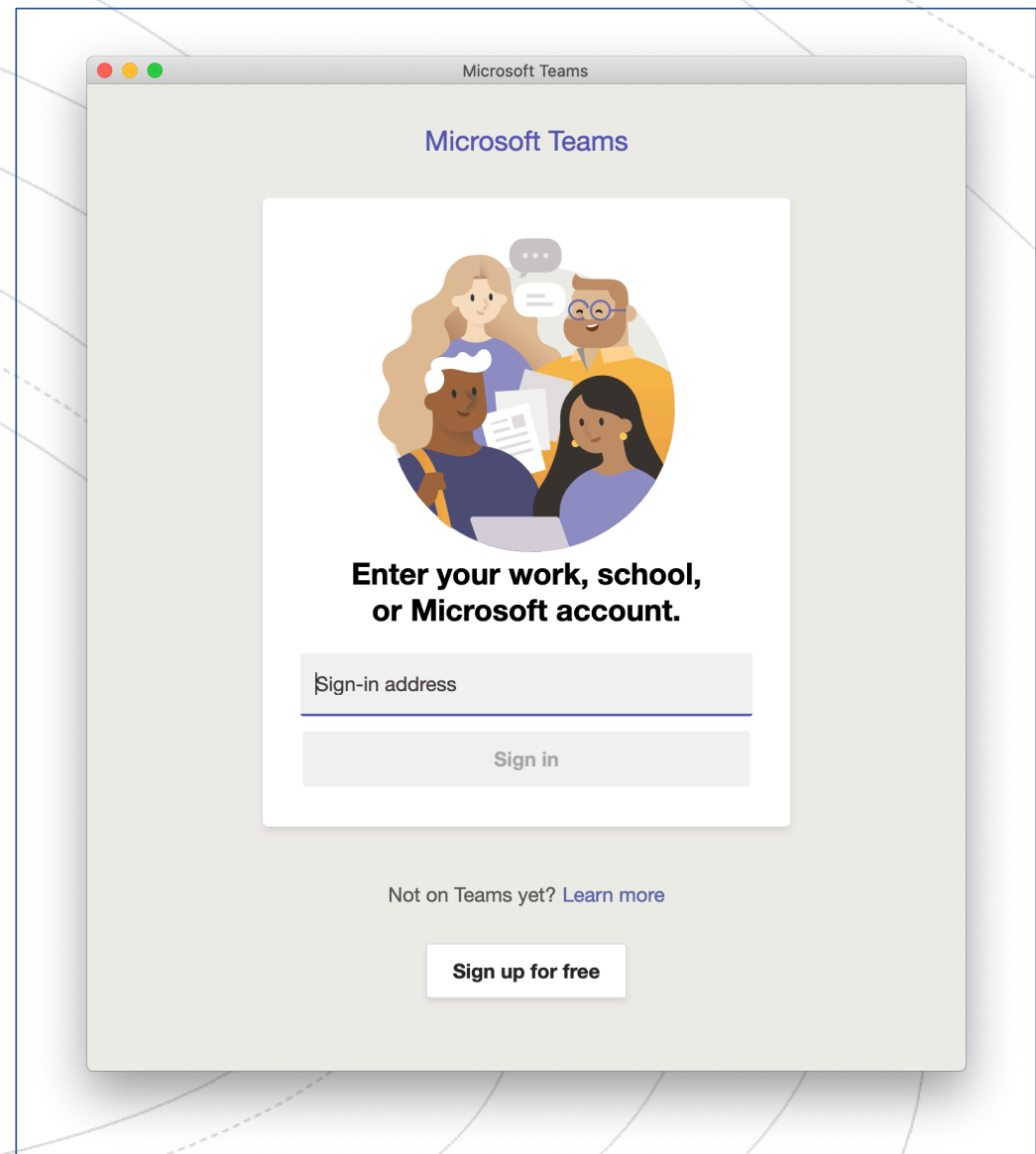
# Guest Access User Guide

Click on «Open Microsoft Teams» and follow the invitation link



# Guest Access User Guide

To login use the email address  
you were invited to, e.g.,  
**mario.rossi@unimib.it**




# Guest Access User Guide

To login use the email address  
you were invited to, e.g.,  
**mario.rossi@unimib.it**

Microsoft Teams

Microsoft Teams



**Enter your work, school,  
or Microsoft account.**

**Sign in**

Not on Teams yet? [Learn more](#)

**Sign up for free**

# Guest Access User Guide

To login use the email address  
you were invited to, e.g.,  
mario.rossi@unimib.it



The screenshot shows a web browser window displaying the login page of the Università degli Studi di Milano-Bicocca. The page features the university's logo and name at the top. Below this, there is a section titled "UNIMIB's services" with a help icon. The login form includes fields for "Username" (with a placeholder "@unimib.it") and "Password" (masked with dots). There are links for "Forgot password?" and "Forgot username?". At the bottom, there is a red "Login" button and a blue button labeled "Entra con SPID" with a user icon.

UNIVERSITÀ DEGLI STUDI DI MILANO  
**BICOCCA**

Università degli Studi di Milano-Bicocca

**UNIMIB's services** ?

**Username**

@unimib.it

**Password**

.....

[Forgot password?](#)

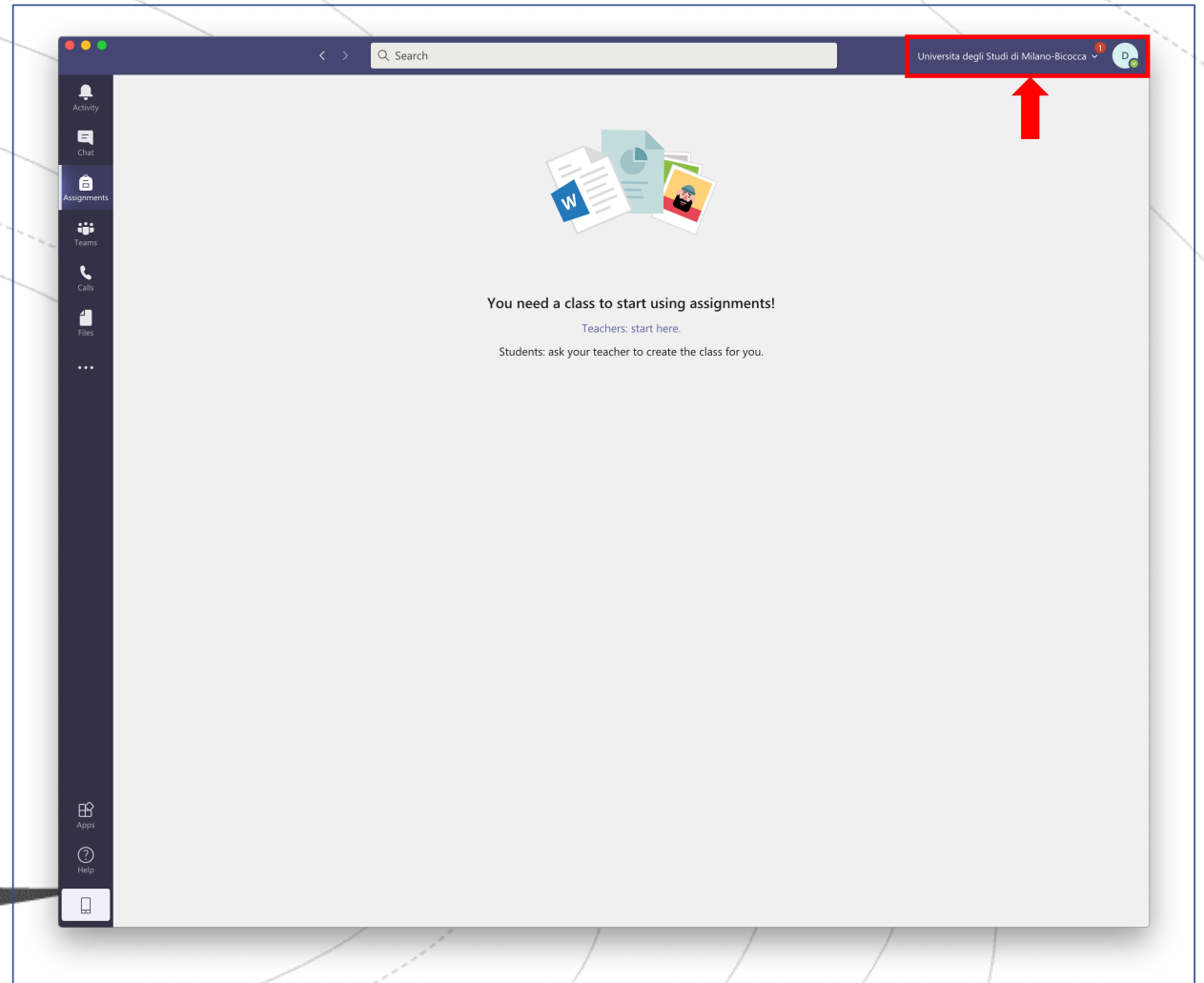
[Forgot username?](#)

Login

 Entra con SPID

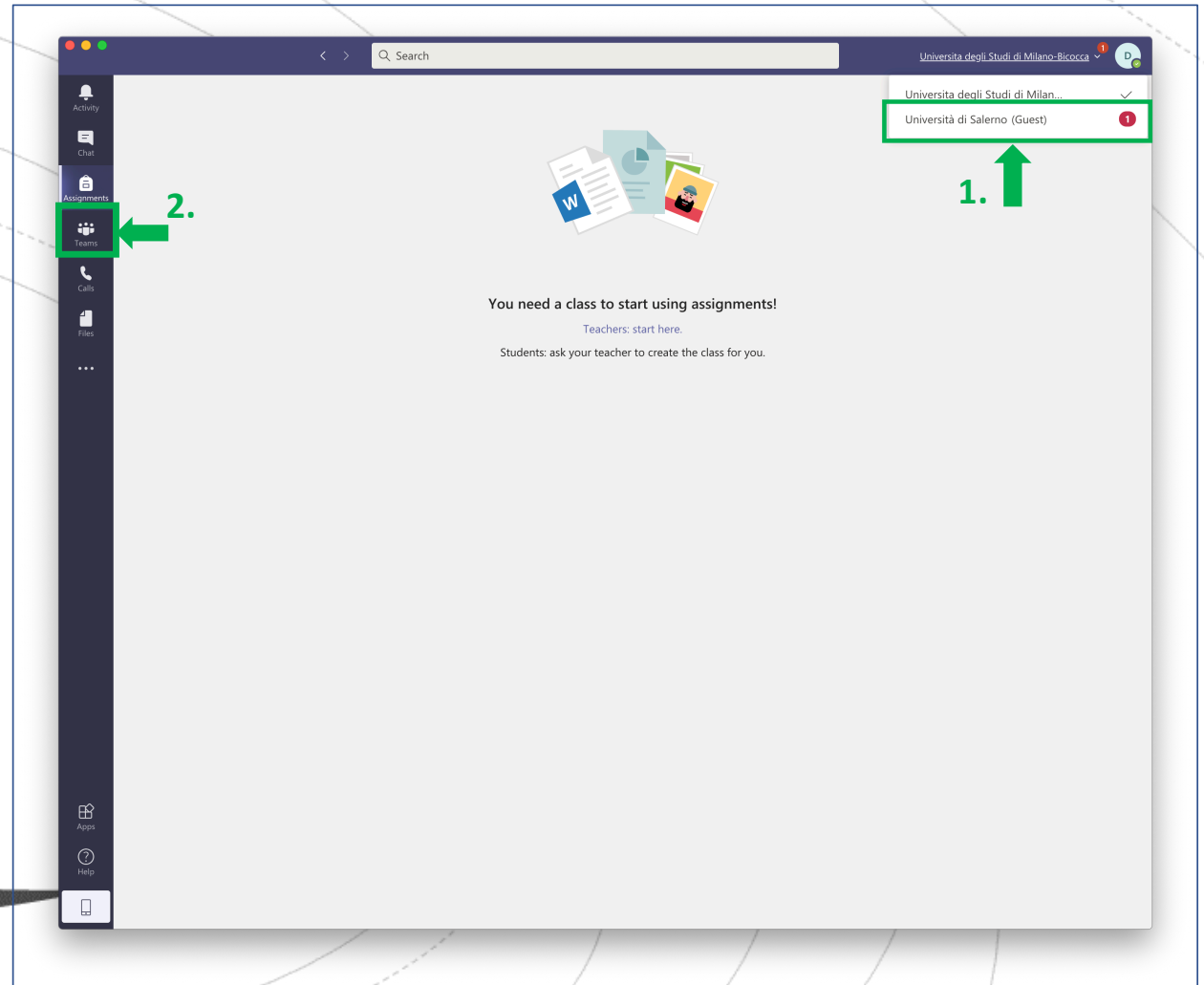
# Guest Access User Guide

Change Organization



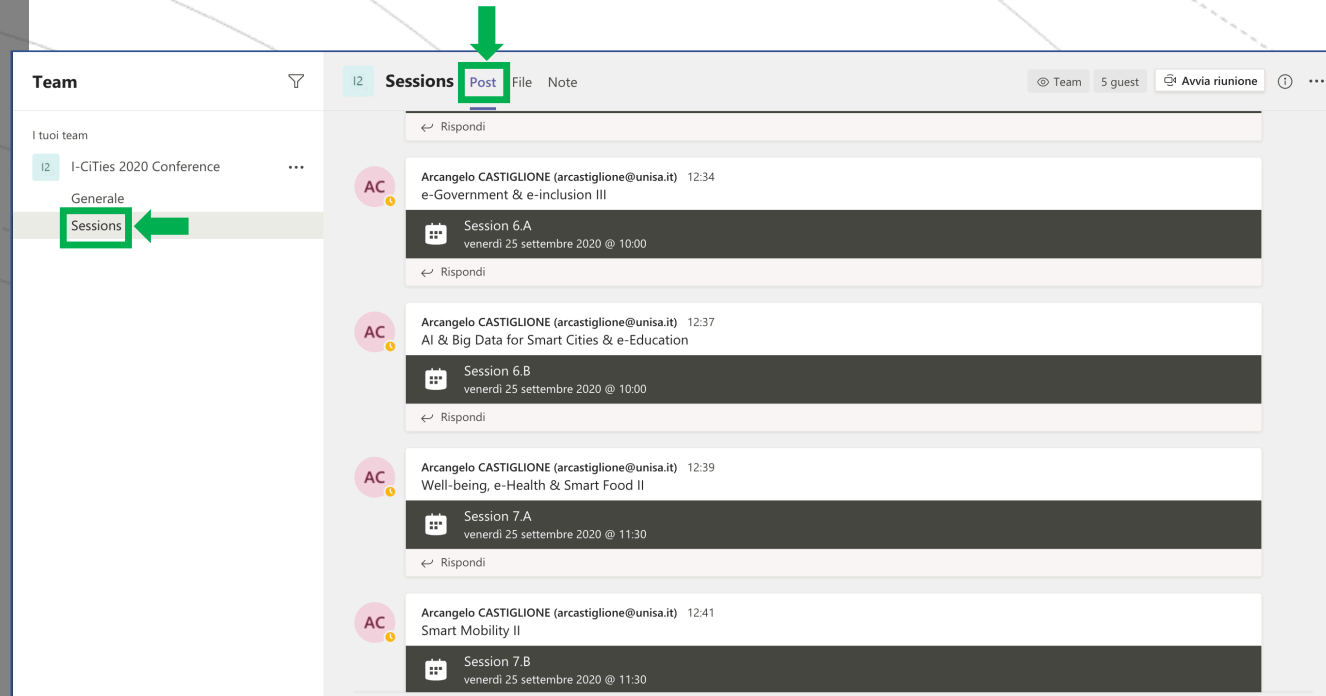
# Guest Access User Guide

Switch to “Università di Salerno (Guest)”, then select “Teams”



# Guest Access User Guide

- Select “Sessions”
- In the “Post” section you can find the scheduled Sessions





# Guest Access User Guide (Alternative Method)

You can directly access the  
section of interest

## Day 1 (September 23)

- Slot: Session 1.A
  - Time: 11:30 - 12:35
  - Access Link: [Link Session 1.A](#)
- Slot: Session 1.B
  - Time: 11:30 - 12:35
  - Access Link: [Link Session 1.B](#)
- Slot: Session 2.A
  - Time: 15:00 - 16:05
  - Access Link: [Link Session 2.A](#)
- Slot: Session 2.B
  - Time: 15:00 - 16:05
  - Access Link: [Link Session 2.B](#)

# Guest Access User Guide (Alternative Method)

You can directly access the  
section of interest

## Day 2 (September 24)

- Slot: Session 3.A
  - Time: 10:00 - 11:00
  - Access Link: [Link Session 3.A](#)
- Slot: Session 3.B
  - Time: 10:00 - 11:00
  - Access Link: [Link Session 3.B](#)
- Slot: CINI Challenge: poster session
  - Time: 11:00 - 11:30
  - Access Link: [Link First CINI Challenge](#)
- Slot: Session 4.A
  - Time: 11:30 - 12:35
  - Access Link: [Link Session 4.A](#)

# Guest Access User Guide (Alternative Method)

You can directly access the  
section of interest

## Day 2 (September 24)

- Slot: Session 4.B
  - Time: 11:30 - 12:35
  - Access Link: [Link Session 4.B](#)
- Slot: CINI Challenge: poster session
  - Time: 12:35 - 14:00
  - Access Link: [Link Second CINI Challenge](#)
- Slot: Session 5.A
  - Time: 15:00 - 16:05
  - Access Link: [Link Session 5.A](#)
- Slot: Session 5.B
  - Time: 15:00 - 16:05
  - Access Link: [Link Session 5.B](#)

## Day 3 (September 25)

# Guest Access User Guide (Alternative Method)

You can directly access the  
section of interest

- Slot: Session 6.A
  - Time: 10:00 - 11:00
  - Access Link: [Link Session 6.A](#)
- Slot: Session 6.B
  - Time: 10:00 - 11:00
  - Access Link: [Link Session 6.B](#)
- Slot: Session 7.A
  - Time: 11:30 - 12:35
  - Access Link: [Link Session 7.A](#)
- Slot:
  - Time: 11:30 - 12:35
  - Access Link: [Link Session 7.B](#)

# Guest Access User Guide

Further Information

- Team name: I-CiTies 2020 Conference
- Team code: zb5fqdm
- Note: guests cannot participate using a team code